## I. Direction: Look at the body parts and encircle the correct word. /3

1.



a.elbow b.nose c.ear 2



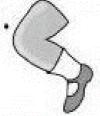
a. eyebrow b. eyelashes c. eye 3.



a. leg b. heel c. foot 4.

a. eyebrow b. eyelashes c. eye

5.



a. knee b. toe c. ankle 6.



a.tongue b.teeth c.lips 7.



a.ears b.forehead c.neck 8.



a. belly b. foot c. hair

9.



a.head b.toes c.fingers 10.




a. shoulder b. finger c. arm 11



a. nails b. hair c. waist 12.



a. neck b. eys c. mouth II. Look at the picture on the left . Then , draw a circle around the sense that best matches the picture. /2.50



Max Marks: 20 Time Duration: 35 minutes



Direction: Look at the picture below and Read each statement carefully. Place a T on the line if you think a statement it TRUE. Place F on the line if you think the statement is FALSE. /7



They have the same skin colour.	
They don't have two eyes.	
They don't have two legs.	

Max Marks: 20 Time Duration: 35 minutes



Date: \_\_

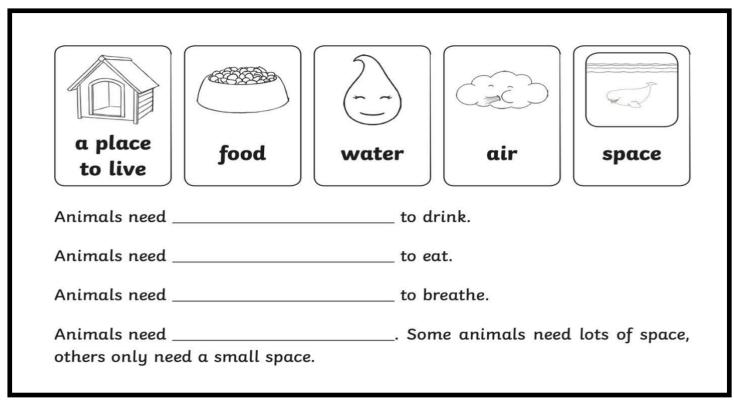
They have the same height.	
They don't have the same arms.	
They don't have the same straight hair.	
They have the same hair colour.	



Date: \_\_

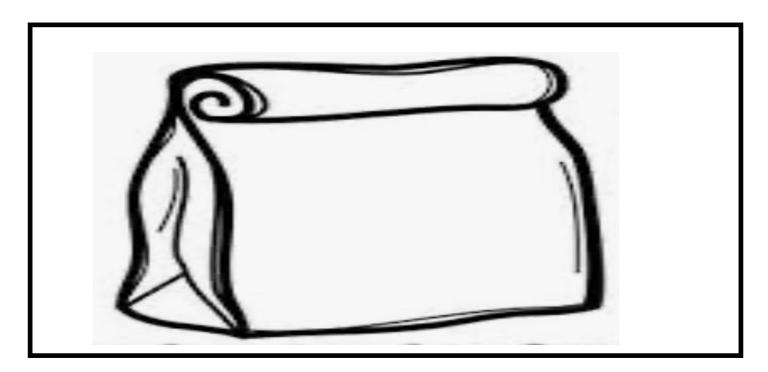
IV. Animals Need: Use the word boxes below to finish the sentences.

tences. /4



V. Healthy eating: We can make healthy eating choices. Draw and label three (3)healthy foods in your lunch box(3.00).

Colour the items(0.5 marks)



Max Marks: 20 Time Duration: 35 minutes



Name:	_
-------	---

Date: \_\_

Teacher's Signature:	Parent's Signature:
----------------------	---------------------